
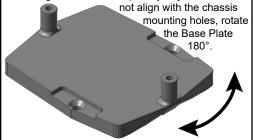
## #70282 ESC Cage for the Castle Cobra8 ESC. Fits the Traxxas Revo 2.0, UDR & Sledge.

What's Included: 1 - Base Plate, 1 - Top Cage, 1 - Flat Plate Switch Mount, 1 - Offset Switch Mount, 2 - M3 x 25mm Buttonhead Screws, 2 - M3 x 16mm Flathead Screws & 2 - M2 x 10mm Caphead Screws.



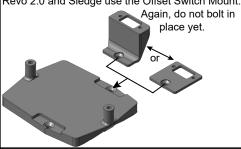
## Step #2

Set the Base Plate in the location of your original ESC. It will only fit one way in the Revo 2.0, UDR and Sledge. Do not bolt in place just yet. If it does



## Step #3

Determine which Switch Mount your chassis requires. The UDR will use the Flat Plate, while the Revo 2.0 and Sledge use the Offset Switch Mount.



## Step #4

Caution: Do

not overtighten

Tighten until snug

these screws.

and no further.

Bolt the On/Off switch to the Switch Mount your chassis requires M2 x 10mm using the included M2 x 10mm caphead screws. Mount can be used with the switch up or down. RPM recommends as shown for the UDR

M2 x 10mm

Step #5

Before bolting the Base Plate / Switch Mount onto the chassis, review how you'd like to route the wires, especially the receiver leads. In some cases, the best route may send the wires beneath the Base Plate. Then, bolt the Switch Mount and Base Plate The Flat Plate Switch to the chassis using the included M3 x 16mm

